Falcon (2BC Plastic)

Features

- Third party certification to IEC 61914:2009
- Available in Nylon, Low Smoke & Fume (LSF) V0 Nylon & LUL approved polymer
- Sunlight (UV) & weather resistant
- Operating temperature -40°C to +60°C
- Can be double stacked
- 38 135mm in 8 sizes
- Excellent axial & lateral load retention
- Two bolt fixing design



www.cmp-products.com

Falcon (2BC Plastic)






Cleat Installation Instructions

FI503 REV 0 06/16

CMP Cleat Installation Instructions




1 Separate cleat halves




4 Place second half of cleat over cable locating in to bottom half of the cleat

FI503 REV 0 06/16



2 Position underside of cleat in place to mounting surface using 2 x M10 or 2 x M12 (not supplied as standard)



3 Place cable into the cleat



5 Tighten top half of cleat on each side using washers and nuts to specified torque rating. Rating as follows 10N/m